











It is easy for SAP Business One users to build, distribute, and make changes to business-critical reports and data visualizations. Powered by IBM Cognos Analytics and IBM Planning Analytics, anyone can unlock and explore business data to gain greater insight and make better business decisions.



# Why Choose QuickStart?

LEARN MORE



#### **POWERED BY** INDUSTRY-LEADING TOOLS

- Leveraging IBM Cognos Analytics with Watson AI and IBM Planning **Analytics**
- Advanced reporting, predictive analytics, and natural language querying to your fingertips

#### **ACCELERATED IMPLEMENTATION**

- ready to use in 2 to 3 weeks as opposed to 12 months for a comparable custom solution
- Gain meaningful insights within
- with reports and dashboards

# **FRESH DATA**

- Up-to-date insights with automated data refreshes
- Ensuring your team has the latest information to make informed decisions
- Refreshes can be customized per a client's needs and on demand

#### TAILORED ANALYTICS FOR SAP BUSINESS ONE

- SAP Business One data
- dashboards and reports to support better decision-making
- Empowers businesses with a 360-degree view of operations, from sales and inventory to finance and customer management

#### **BUDGETING** & FORECASTING

- A business planning platform that combines data from multiple sources to help users create budgets, forecasts, and plans
- Designed to implement collaborative planning, budgeting and forecasting solutions, interactive "what-if" analyses, and analytical reporting capability

#### **SCALABILITY FOR FUTURE GROWTH**

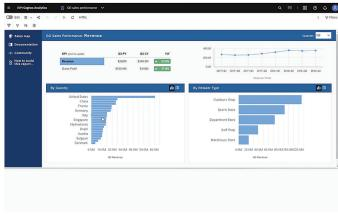
- Approximately 30 per-built modules
- advanced analytics capabilities
- adaptable, supporting your organization's long-term success

# **3 CORE OFFERINGS**

## **OPERATIONS**

Includes four initial modules; Quotations, Orders, Invoicing and Inventory.



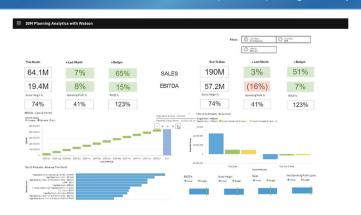


**BUSINESS REPORTING** 

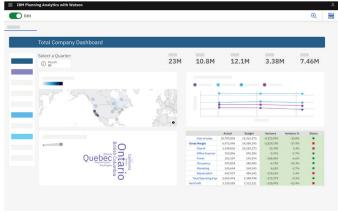
## **FINANCIAL REPORTING**

Three modules are included; GL Financial Reporting, Accounts Payable, and Accounts Receivable.

Improved reporting and analytics for clear and transparent audit trails.







DYNAMIC DASHBOARDS

#### **SALES BUDGETING & FORECASTING**

Highly visual and interactive dashboards allow for planning at different levels of granularity and simplification of the budgeting and forecasting process.

